# Mortality Improvement Board Progress and Performance Tracker (MIB PPT)

### **The Princess Alexandra** Hospital **NHS Trust**

### **Project** aim

The aim of this piece of work was to create a way of monitoring the performance of the projects within the Mortality Improvement Board, to facilitate monitoring of the performance over the lifetime of the programme.

**Timeline for delivery** From: March 2019

To: June 2019

#### **Measures**

The success of the project was measured by the percentage of the measures which were populated with data.

#### **Tests for change**

The aim was for as many of the measures as possible to come from electronic sources that already exist. Once it was established that this was not possible, alternative paper based sources were sought, with the aim of avoiding creating new work.



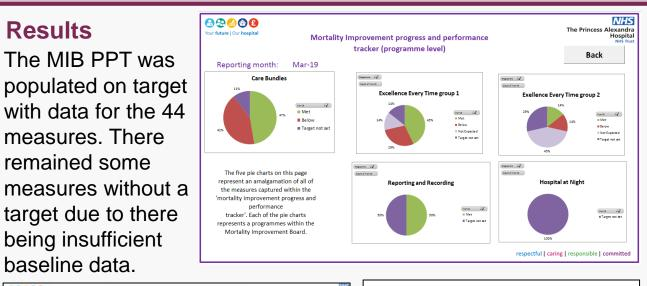
#### **Project team Eleanor Hill**

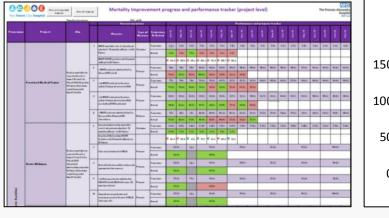
**Quality First Team MIB Triumvirates Information Team** 

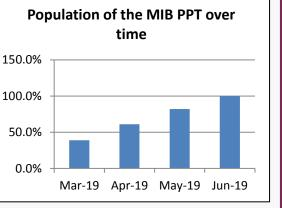
**Results** 

remained some

baseline data.







#### Learning and next steps

From this piece of work, I have learnt that there is a huge amount of data in the trust, if you know where to find it! My learning from this would be that it is important to contact as many different people in a specialty as possible when trying to source data, to ensure that any useful information sources are not missed.



## #FabChange19